

# S3D Direct Numerical Simulation: Preparation for the 10–100 PF Era



# Ray W. Grout, Scientific Computing GTC 2012

May 15, 2012

Ramanan Sankaran ORNL

John Levesque Cray

Cliff Woolley, Stan Posey nVidia

J.H. Chen SNL

## **Key Questions**

- 1. How S3D (DNS) can address the science challenges Jackie identified
- 2. Performance requirements of the science and how we can meet them
- 3. Optimizations and refactoring
- 4. What we can do on Titan
- 5. Future work

## **The Governing Physics**

#### **Compressible Navier-Stokes for Reacting Flows**

- PDEs for conservation of momentum, mass, energy, and composition
- Chemical reaction network governing composition changes
- Mixture averaged transport model
- Flexible thermochemical state description (IGL)
- Modular inclusion of case-specific physics
  - Optically thin radiation
  - Compression heating model
  - Lagrangian particle tracking

## Solution Algorithm (What does S3D do?)

#### Method of lines solution:

- Replace spatial derivatives with finite-difference approximations to obtain coupled set of ODEs
- 8<sup>th</sup> order centered approximations to first derivative
- Second derivative evaluated by repeated application of first derivative operator  $\frac{\partial^2 \phi}{\partial x^2} \approx \frac{\partial}{\partial x} \left[ \frac{\partial}{\partial x} \phi \right]$

Integrate explicitly in time

- Thermochemical state and transport coefficients evaluated point-wise
- Chemical reaction rates evaluated point-wise
- Block spatial parallel decomposition between MPI ranks

## **Solution Algorithm**

- Fully compressible formulation
  - Fully coupled acoustic/thermochemical/chemical interaction
- No subgrid model: fully resolve turbulence-chemistry interaction
- Total integration time limited by large scale (acoustic, bulk velocity, chemical) residence time
- Grid must resolve smallest mechanical, scalar, chemical length-scale
- Time-step limited by smaller of chemical timescale or acoustic CFL

## **Resolution Requirements in Detail**

#### 1. Kolmogorov lengthscales

$$\eta \approx \frac{\Lambda}{\operatorname{Re}_{t}^{(3/4)}}; \quad \Lambda = k_{1} L \quad L = N\Delta x$$

$$\eta > k_{2} \Delta x \Longrightarrow \operatorname{Re}_{t}^{(3/4)} < \frac{k_{1}}{k_{2}} N \Longrightarrow \operatorname{Re}_{t} < \left(\frac{k_{1}}{k_{2}}\right)^{4/3} N^{4/9}$$

2. Batchelor lengthscales  $\lambda_{\beta} = \frac{\eta}{\sqrt{Sc}}$   $Sc = \frac{v}{D} \approx O(1)$ 

Hydrogen-air,  $Sc \approx 0.2$ ; n-heptane-air,  $Sc \approx 2.4$ 

3. Chemical lengthscales  $\Delta x < \frac{\delta}{Q} \Rightarrow \frac{L}{\delta} < \frac{N}{Q}$   $Q \approx 20$ 

## **Resolution Requirements (temporal)**

1. Acoustic CFL  $\Delta t < \frac{\Delta x}{a}$   $\frac{\Delta t_a}{\Delta t_{a'}} = Ma$ 

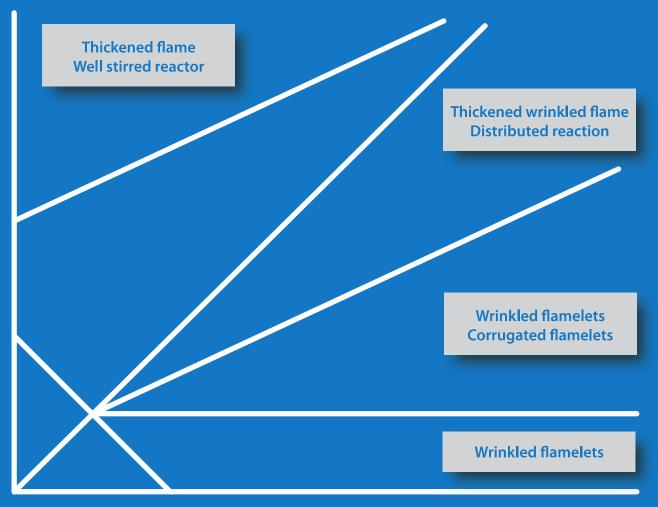
2. Advective CFL  $\frac{\Delta t_a}{\Delta t_{u'}} = Ma$ 

#### 3. Chemical timescale

- Flame timescale  $\left(T_c \approx \frac{\delta}{s_L}\right)$
- Species creation rates  $\max(\dot{S}_i^{-1})$
- Reaction rates  $\max\left(\dot{\omega}_{j}^{-1}\right)$
- Eigenvalues of reaction rate jacobian

## **Combustion Regimes**

RMS velocity / flame speed



Integral length scale / flame thickness

## **Chemistry Reduction and Stiffness Removal**

- Reduce species and reaction count through extensive static analysis and manipulation of reaction mechanism
- Literature from T. Lu, C.K. Law et al.
  - DRG analysis of reaction network
  - Quasi-steady state approximations
  - Partial equilibrium approximations
- Dynamic analysis to adjust reactions that are assumed 'fast' relative to diffusion at runtime (implications later)

## **Benchmark Problem for Development**

- HCCl study of stratified configuration
- Periodic
- 52 species n-heptane/air reaction mechanism (with dynamic stiffness removal)
- Mixture average transport model
- Based on target problem sized for 2B gridpoints
- 48<sup>3</sup> points per node (hybridized)
- 20<sup>3</sup> points per core (MPI-everywhere)
- Used to determine strategy, benchmarks, memory footprint
- Alternate chemistry (22 species Ethylene-air mechanism) used as surrogate for 'small' chemistry

## **Evolving Chemical Mechanism**

- 73 species bio-diesel mechanism now available;
   99 species iso-octane mechanism upcoming
- Revisions to target late in process as state of science advances
- 'Bigger' (next section) and 'more costly' (last section)
- Continue with initial benchmark (acceptance) problem
- Keeping in mind that all along we've planned on chemistry flexibility
- Work should transfer
- Might need smaller grid to control total simulation time

## **Target Science Problem**

- Target simulation: 3D HCCI study
- Outer timescale: 2.5ms
- Inner timescale: 5ns ⇒ 500 000 timesteps
- As 'large' as possible for realism:
  - Large in terms of chemistry: 73 species bio-diesel or
     99 species iso-octane mechanism preferred, 52 species
     n-Heptane mechanism alternate
  - Large in terms of grid size: 900<sup>3</sup>, 650<sup>3</sup> alternate

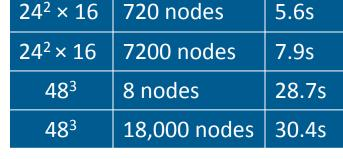
## **Summary (I)**

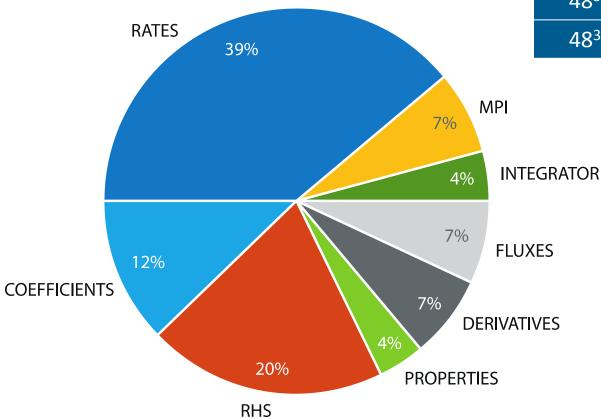
- Provide solutions in regime targeted for model development and fundamental understanding needs
- Turbulent regime weakly sensitive to grid size:
   need a large change to alter Re, significantly
- Chemical mechanism is significantly reduced in size from the full mechanism by external, static analysis to O(50) species

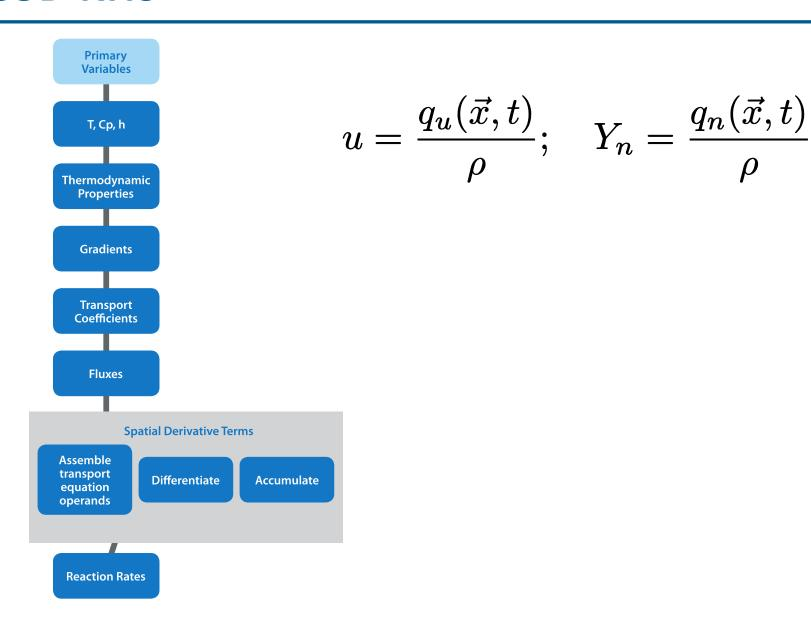
## **Performance Profile for Legacy S3D**

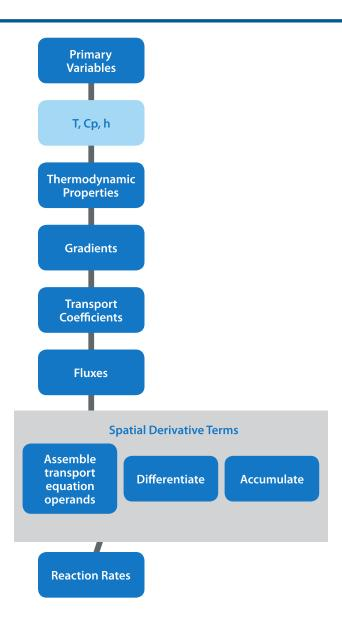
#### Where we started (n-heptane)





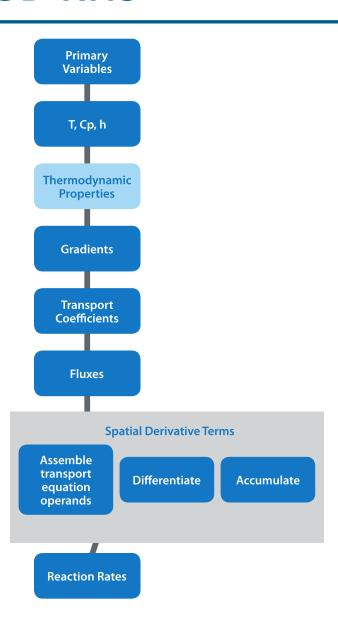




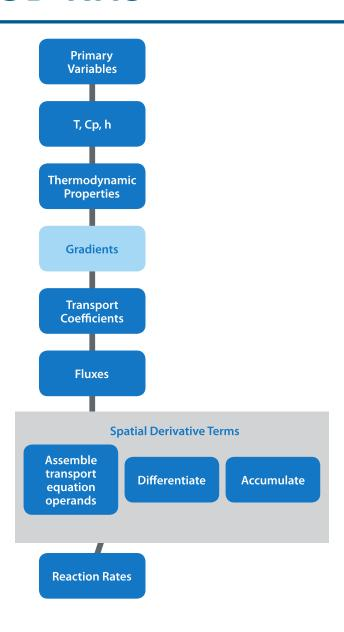


$$Cp = p^{4}(T); \quad h = p^{4}(T)$$

Polynomials tabulated and linearly interpolated

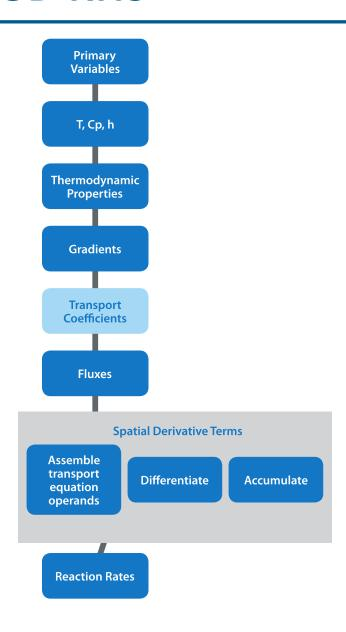


$$p = \rho RT$$



$$\frac{\partial Y_n}{\partial x_i}; \quad \frac{\partial u_j}{\partial x_j}; \quad \frac{\partial T}{\partial x_i}$$

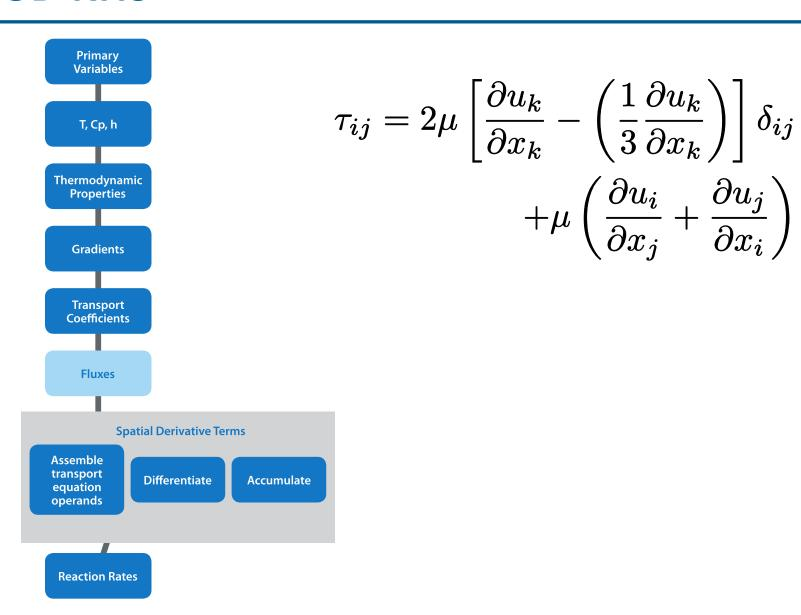
Historically computed using sequential 1D derivatives

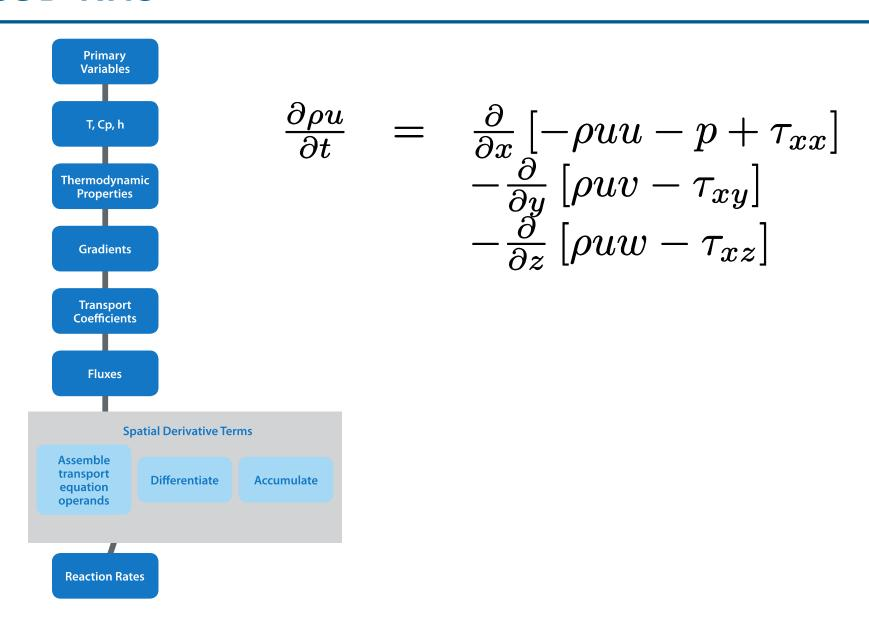


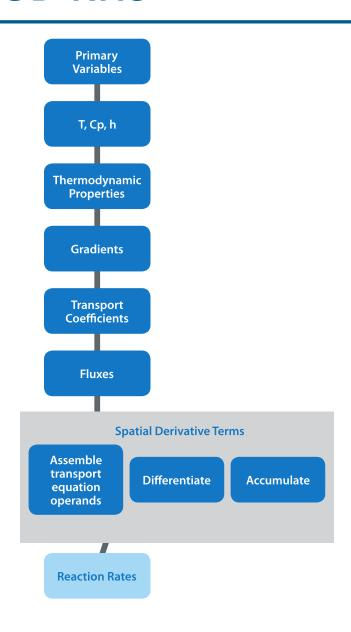
$$\lambda = f\left(T, \vec{X}\right) \quad \mu = f\left(T, \vec{X}\right)$$

$$\overline{D}_n = f\left(T, \vec{X}, p\right)$$

These polynomials evaluated directly







$$A + B \Leftrightarrow C + D$$

$$k_f = A_{fj}T^{\beta_j} \exp\left(\frac{-T_{aj}}{T}\right)$$

$$R_f = [A][B]k_f$$

$$\dot{S}_n = W_n \sum_{j=1}^{M} \nu_{kj}R_j$$

#### **Communication in Chemical Mechanisms**

- Need diffusion term separately from advective term to facilitate dynamic stiffness removal
  - See T. Lu et al., Combustion and Flame 2009
  - Application of quasi-steady state (QSS) assumption in situ
  - Applied to species that are transported, so applied by correcting reaction rates (traditional QSS doesn't conserve mass if species transported)
- Diffusive contribution usually lumped with advective term:  $\frac{\partial}{\partial x} \left( \rho u Y J_x \right)$
- We need to break it out separately to correct Rf, Rb

## **Readying S3D for Titan**

#### Migration strategy:

- 1. Requirements for host/accelerator work distribution
- 2. Profile legacy code (previous slides)
- 3. Identify key kernels for optimization
  - Chemistry, transport coefficients, thermochemical state (pointwise)
  - Derivatives (reuse)
- 4. Prototype and explore performance bounds using cuda
- 5. "Hybridize" legacy code: MPI for inter-node, OpenMP intra-node
- 6. OpenACC for GPU execution
- 7. Restructure to balance compute effort between accelerator and host

## Chemistry

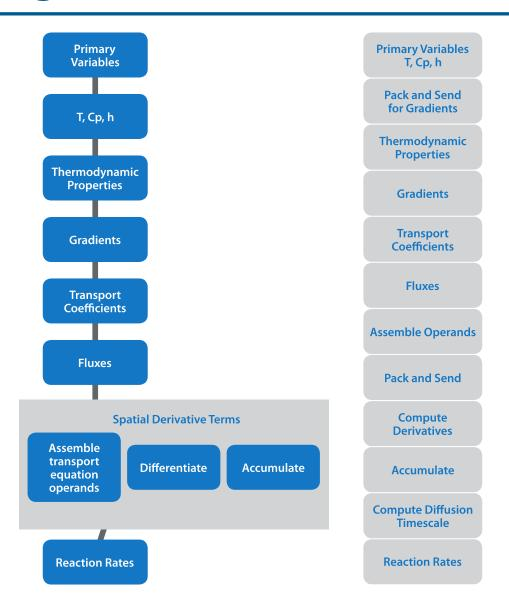
- Reaction rate—temperature dependence
  - Need to store rates: temporary storage for  $R_f$ ,  $R_b$
- Reverse rates from equilibrium constants or separate set of constants
- Multiply forward/reverse rates by concentrations
- Number of algebraic relationships involving non-contiguous access to rates scales with number of QSS species
- Species source term is algebraic combination of reaction rates (non-contiguous access to temporary array)
- Extracted as a 'self-contained' kernel; analysis by nVidia suggested several optimizations
- Captured as improvements in code generation tools (see Sankaran, AIAA 2012)

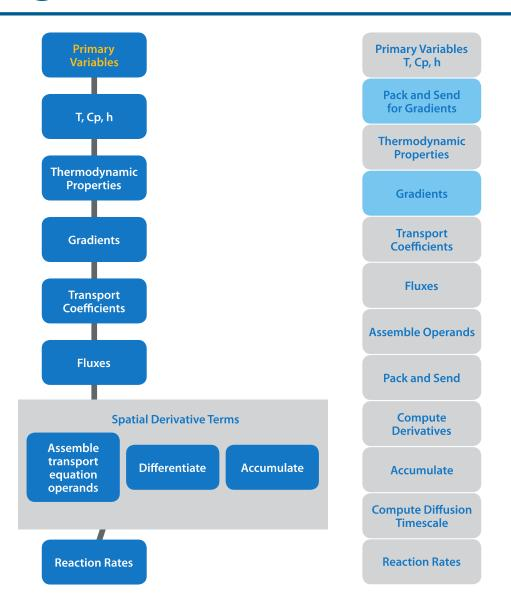
# Move Everything Over. . .

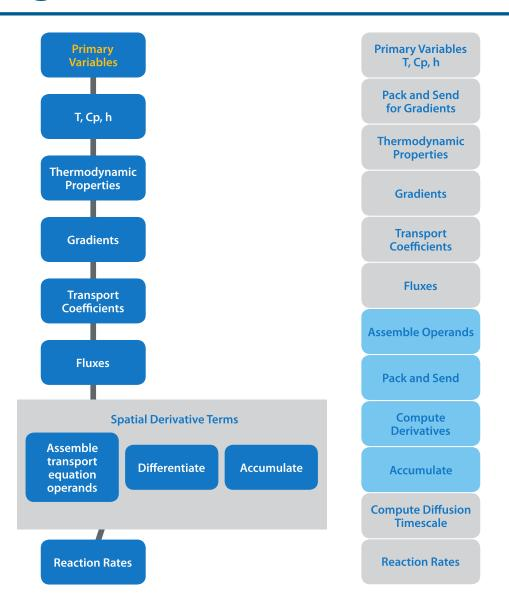
Memory footprint for 48 <sup>3</sup> gridpoints per node						
	52 species n-Heptane	73 species bio-diesel				
Primary variables	57	78				
Primitive variables	58	79				
Work variables	280	385				
Chemistry scratch <sup>a</sup>	1059	1375				
RK carryover	114	153				
RK error control	171	234				
Total	1739	2307				
MB for 48 <sup>3</sup> points	1467	1945				

<sup>&</sup>lt;sup>a</sup> For evaluating all gridpoints together

```
for all species do
                                        for all species do
                                            MPI_IRecv
   MPI_IRecv
                                         end for
   snd left( 1:4,:,:) = f(1:4,:,:,i)
   snd right( 1:4,:,:) = f(nx-3:nx,:,:,i)
                                         for all species do
   MPI ISend
                                            snd left( 1:4,:,:,i) = f(1:nx,:,:,i)
                                            snd right( 1:4,:,:,i) = f(nx-3:nx,:,:,i)
   evaluate interior derivative
                                         end for
   MPI Wait
                                         for all species do
   evaluate edge derivative
                                            MPI ISend
end for
                                         end for
                                         MPI Wait
                                        for all species do
                                            evaluate interior derivative
                                            evaluate edge derivative
                                         end for
```







## Optimize ∇Y for Reuse

Legacy approach: compute components sequentially:

for all interior i, j, k do 
$$\frac{\partial Y}{\partial x} = \sum_{l=1}^4 Q_l \left( Y_{i+1,j,k} - Y_{i-1,j,k} \right) sx_i$$
 end for for all i, interior j, k do 
$$\frac{\partial Y}{\partial y} = \sum_{l=1}^4 Q_l \left( Y_{i,j+1,k} - Y_{l,j-1,k} \right) sy_j$$
 end for for all i, j, interior k do 
$$\frac{\partial Y}{\partial z} = \sum_{l=1}^4 Q_l \left( Y_{i,j,k+1} - Y_{i,j,k-1} \right) sz_k$$
 end for

Points requiring halo data handled in separate loops

## Optimize $\nabla Y$ for Reuse

Combine evaluation for interior of grid

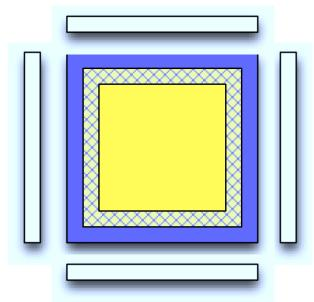
```
for all ijk do
      if interior i then
             \frac{\partial Y}{\partial x} = \sum_{i=1}^{4} q_i \left( Y_{i+1,i,k} - Y_{i-1,i,k} \right) sx_i
      end if
      if interior j then
             \frac{\partial Y}{\partial y} = \sum_{l=1}^{4} q_l \left( Y_{l,j+l,k} - Y_{l,j-l,k} \right) sy_j
      end if
       if interior k then
             \frac{\partial Y}{\partial z} = \sum_{i=1}^{4} q_i (Y_{i,i,k+1} - Y_{i,i,k-1}) sz_k
      end if
end for
```

Writing interior without conditionals requires 55 loops

 $-4^3$ ,  $4^2$ (N-8), 4(N-8)<sup>2</sup>, (N-8)<sup>3</sup>

#### **Restructure to Rebalance**

- Compute derivative "inner-halos" on host
- Data traffic (~30%), but move work to host

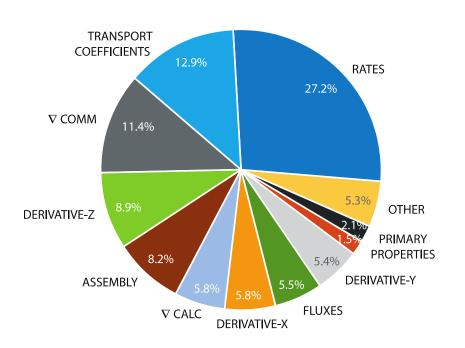


	ALL GPU	CPU + GPU
Halo→host	$nx^3 - (nx-8)^3$	$nx^3 - (nx-8)^3$
Halo→device	$nx^3 - (nx-8)^3$	0
Interior buffer→host	0	$(nx-8)^3 - (nx-16)^3$
Result→device	0	$nx^3 - (nx-8)^3$

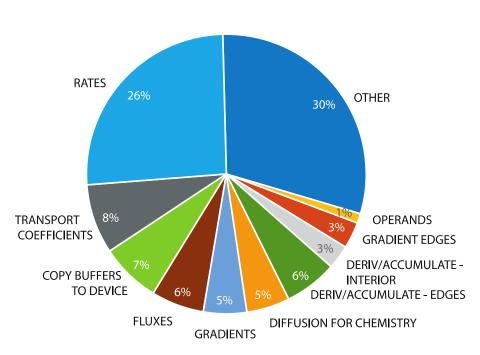
#### **New Cost Profile**

#### Overall: GPU vs original performance





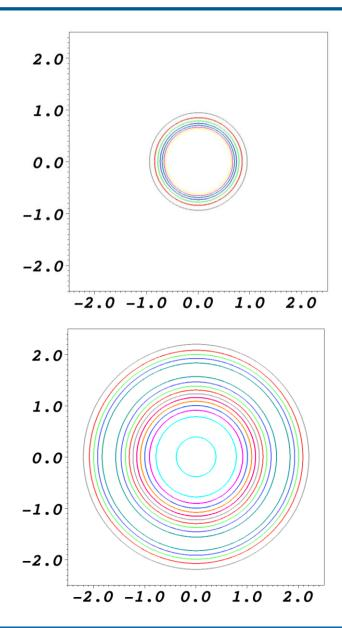
#### **GPU S3D Code**

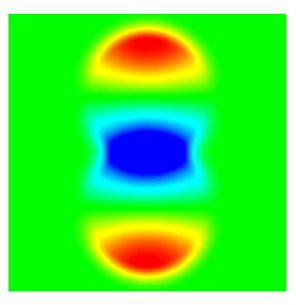


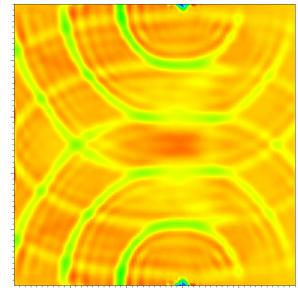
#### **Correctness**

- Debugging GPU code isn't the easiest...
  - Longer build times, turnaround
  - Extra layer of complexity in instrumentation code
- With the directive approach, we can do a significant amount of debugging using an OpenMP build
- A suite of physics based tests helps to target errors
  - 'Constant quiescence'
  - Pressure pulse / acoustic wave propagation
  - Vortex pair
  - Laminar flame propagation
    - Statistically 1D/2D

#### **Correctness**







## Summary (2)

- Significant restructuring to expose node-level parallelism
- Resulting code is hybrid MPI+OpenMP and MPI+OpenACC (-DGPU only changes directives)
- Optimizations to overlap communication and computation
- Changed balance of effort
- For small per-rank sizes, accept degraded cache utilization in favor of improved scalability

## **Reminder: Target Science Problem**

- Target simulation: 3D HCCI study
- Outer timescale: 2.5ms
- Inner timescale: 5ns ⇒ 500 000 timesteps
- As 'large' as possible for realism:
  - Large in terms of chemistry: 73 species bio-diesel or
     99 species iso-octane mechanism preferred, 52 species
     n-Heptane mechanism alternate
  - Large in terms of grid size: 900<sup>3</sup>, 650<sup>3</sup> alternate

#### **Benchmark Problem**

• 1200<sup>3</sup>, 52 species n-Heptane mechanism

	<b>7200</b> nodes			18000 nodes			
	XK6	XK6	XE6	XK6	XK6	XE6	
	(no GPU)	(GPU)	(2 CPU)	(no GPU)	(GPU)	(2 CPU)	
Adjustment	3.23	2.2	2.4	1.5	1.0	1.1	
Size per node	62 <sup>3</sup> 48 <sup>3</sup>						
WC per timestep	8.4	5.6	6	3.9	2.58	2.78	
Total WC time (days)	48.6	32.4	34.7	22.6	15	16.1	

- Very large by last year's standards—225M core-hours
- Latest results show scaling flat between 8-128 nodes

## **Time to Solution**

Problem		720	0 nodes	18000 nodes		
		CPU	CPU+GPU	CPU	CPU+GPU	
CEO3 E2 one	Size per node	35 <sup>3</sup> (6859, 665 <sup>3</sup> )		25 <sup>3</sup> (17576, 650 <sup>3</sup> )		
650 <sup>3</sup> , 52 spc	WC per timestep	1.5	1.0	0.55	0.36	
	Total WC time	8.8	5.8	3.2	2.1	
900 <sup>3</sup> , 52 spc	Size per node	46 <sup>3</sup> (8000, 920 <sup>3</sup> )		35 <sup>3</sup> (17576, 910 <sup>3</sup> )		
	WC per timestep	3.4	2.3	1.5	1.0	
	Total WC time	20	13	8.8	5.8	

#### **Time to Solution**

Problem		720	O nodes	18000 nodes		
		CPU	CPU+GPU	CPU	CPU+GPU	
CEO3 72 one	Size per node	35 <sup>3</sup> (6859, 665 <sup>3</sup> )		25 <sup>3</sup> (17576, 650 <sup>3</sup> )		
650 <sup>3</sup> , 73 spc	WC per timestep	2.1	1.4	0.77	0.51	
	Total WC time	12.3	8.1	4.5	3	
900 <sup>3</sup> , 73 spc	Size per node	46 <sup>3</sup> (8000, 920 <sup>3</sup> )				
	WC per timestep	4.8	3.2	2.1	1.4	
	Total WC time	28	18	12.3	8.1	

## **Temporary Storage**

- Two of the main time consuming kernels (reaction rates, transport coefficients) generate significant intermediate results
- Reaction rate 'spill'

**S3D Profile Analysis** 

Limiting Factor Analysis			
MEM *	8%		
LATENCY	67%		
INSN	26%		

reaction_rate_vec_\$ck_L165_1	% total L1 traffic	% total time [work]	% total time [wait]	% total time
global loads	16%	1%	12%	13%
global stores	9%	1%	0%	1%
local loads	38%	3%	10%	13%
local stores	36%	3%	27%	30%
replays	-	4%	-	4%
dependent insn latency	-	-	10%	10%
control flow	-	1%	8%	9%
integer ops	-	14%	-	14%
fp32 ops	-	3%	-	3%
fp64 ops	-	4%	-	4%
sfu ops	-	0%	-	0%
			total	101%

 We are working to expose another dimension of parallelism to improve this and permit evaluating much large reaction mechanisms.

## **Future Algorithmic Improvements**

- Second Derivative approximation
- Chemistry network optimization to minimize working set size
- Replace algebraic relations with in place solve
- Time integration schemes—coupling, semi-implicit chemistry
- Several of these are being looked at by ExaCT co-design center, where the impacts on future architectures are being evaluated
  - Algorithmic advances can be back-ported to this project

#### **Outcomes**

- Reworked code is 'better': more flexible, well suited to both manycore and accelerated
  - GPU version required minimal overhead using OpenACC Approach
  - Potential for reuse in derivatives favors optimization (chemistry not easiest target despite exps)
- We already have 'Opteron + GPU' performance exceeding 2 Opteron performance
  - Majority of work is done by GPU: extra cycles on CPU for new physics (including those that are not well suited to GPU)
  - We have the 'hard' performance
  - Specifically moved work back to the CPU

#### **Outcomes**

- Significant scope for further optimization
  - Performance tuning
  - Algorithmic
  - Toolchain
  - Future hardware
- Broadly useful outcomes
- Software is ready to meet the needs of scientific research now and to be a platform for future research
  - We can run as soon as the Titan build-out is complete . . .